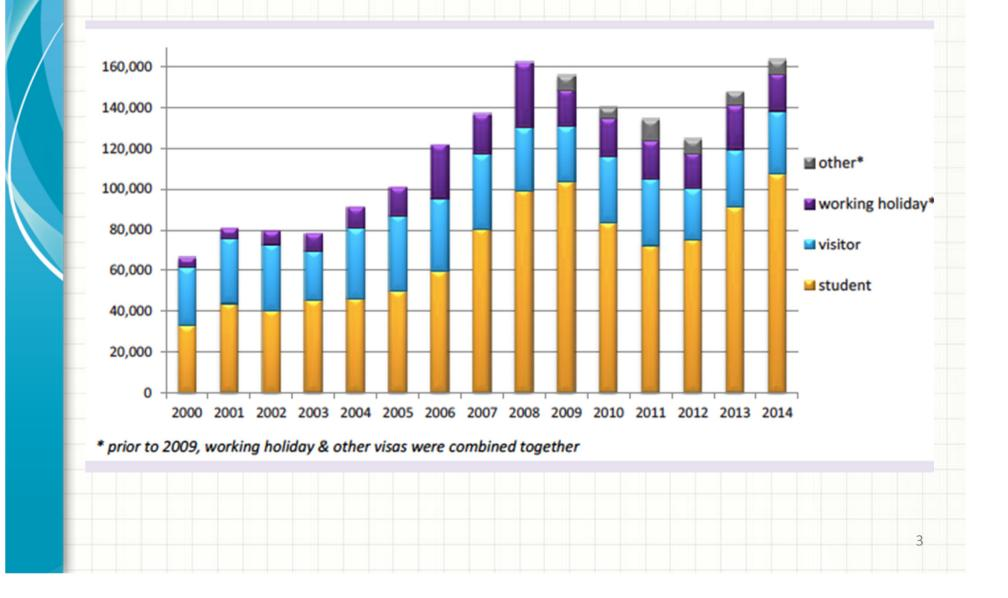


Participating Centres

- Bond University
- CQ University
- Curtin University
- Deakin University
- Flinders University
- La Trobe University
- Macquarie University
- Swinburne University of Technology
- The University of Adelaide

- The University of Newcastle
- The University of New England
- University of Southern Queensland
- The University of Sydney
- University of Technology Sydney
- The University of Western Australia
- University of Western Sydney
- University of Wollongong

2014 - Biggest Year Ever?



Scale of Survey

UECA 2014

English Australia - total commencing students all visa types - 163,542

66% on a student visa - 107,938

UECA survey commencing students

% of all commencing ELICOS students across Australia - government and non-government providers

- 22.7%

24,490

2014 Headlines

Participating C	entres
-----------------	--------

Total Commencing Students	
Avge Commencing Students	

Total Student Weeks Avge Student Weeks

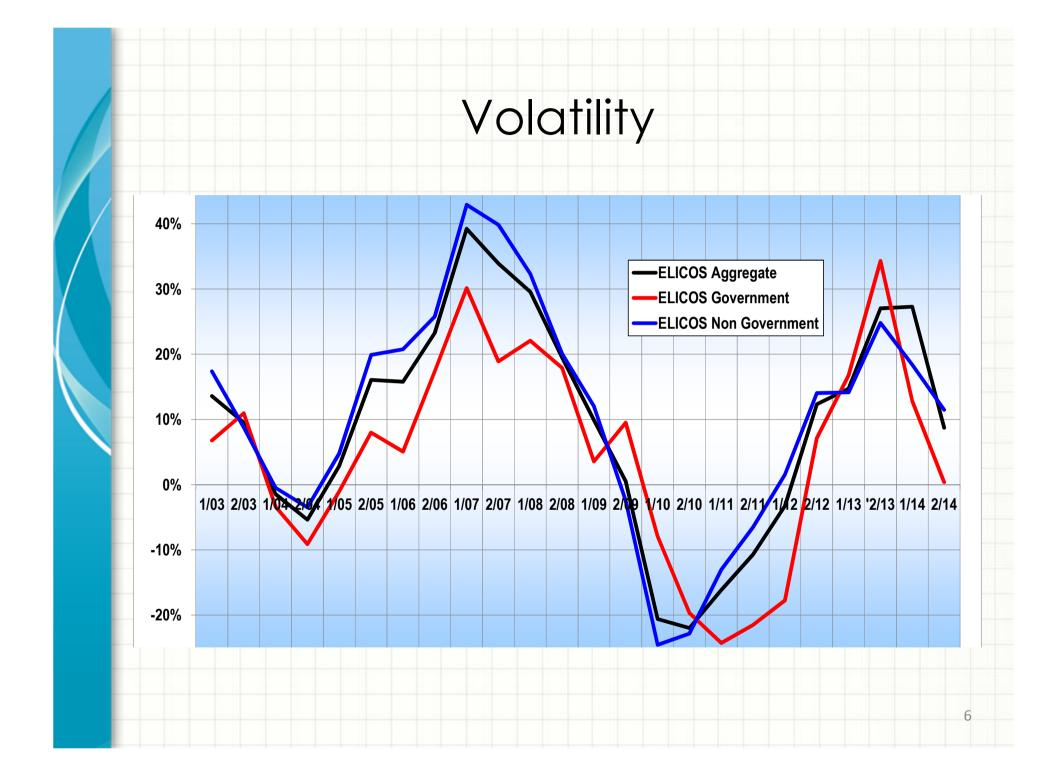
Total Revenue Avge Revenue

Total Commissions Proportion of Revenue 24,490 1,441

292,591 17,211


\$155.75m \$ 9.16m

\$ 16.67m 10.7%




Commencing Students Type of Course

Type of Course	Number of Students	% of Students
University Entry English	16,202	66.16%
Short Courses, incl. Study Tours	4,323	17.65%
General English	2,813	11.49%
Test Preparation	758	3.10%
TESOL Training	275	1.12%
Corporate/Customised English	119	0.49%
Aggregate	24,490	100.00%



Student Weeks Type of Course

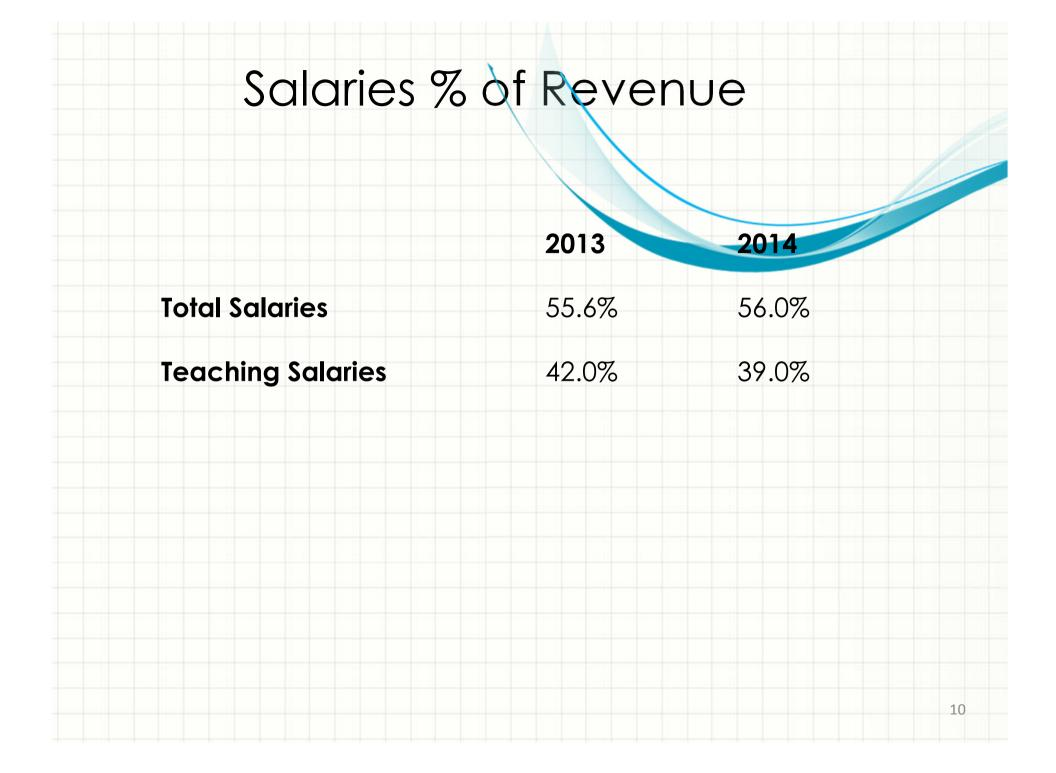
Type of Course	Number of Student Weeks	% of Student Weeks
University Entry English	239,389	81.82%
General English	30,182	10.32%
Study Tours	18,516	6.33%
Test Preparation	3,028	1.03%
Corporate/Customised English	797	0.27%
TESOL Training	679	0.23%
Aggregate	292,591	100%



Yield

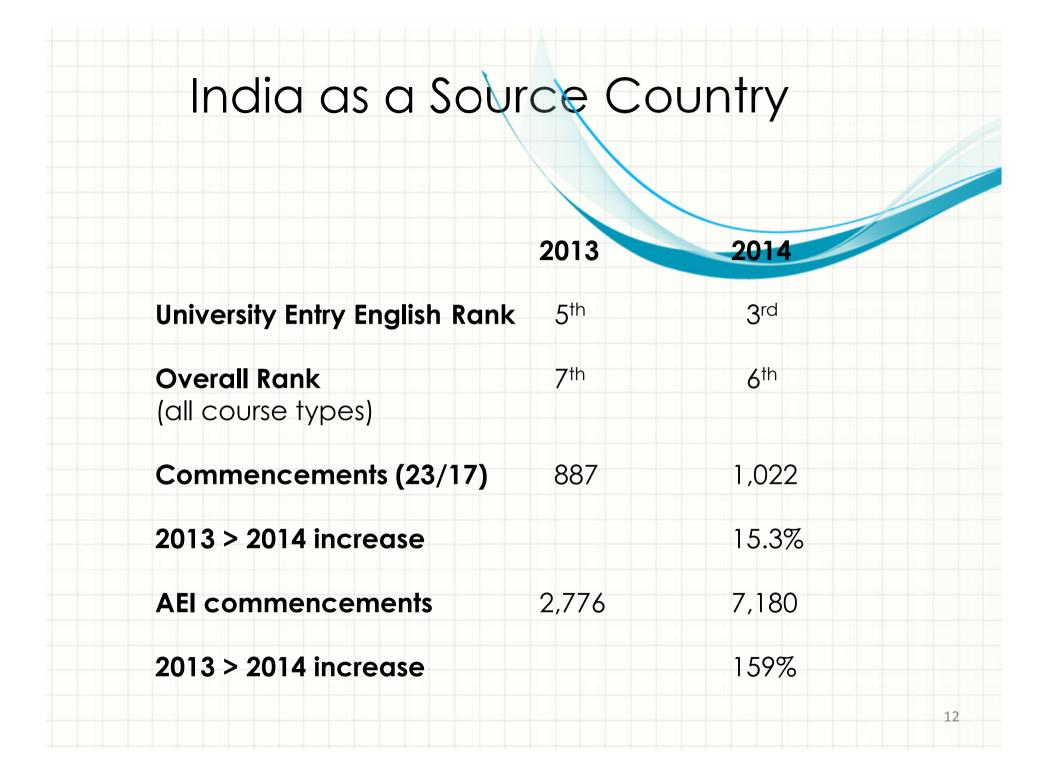
University Entry English courses accounted for 66.16% of commencing students, but 81.82% of student weeks.

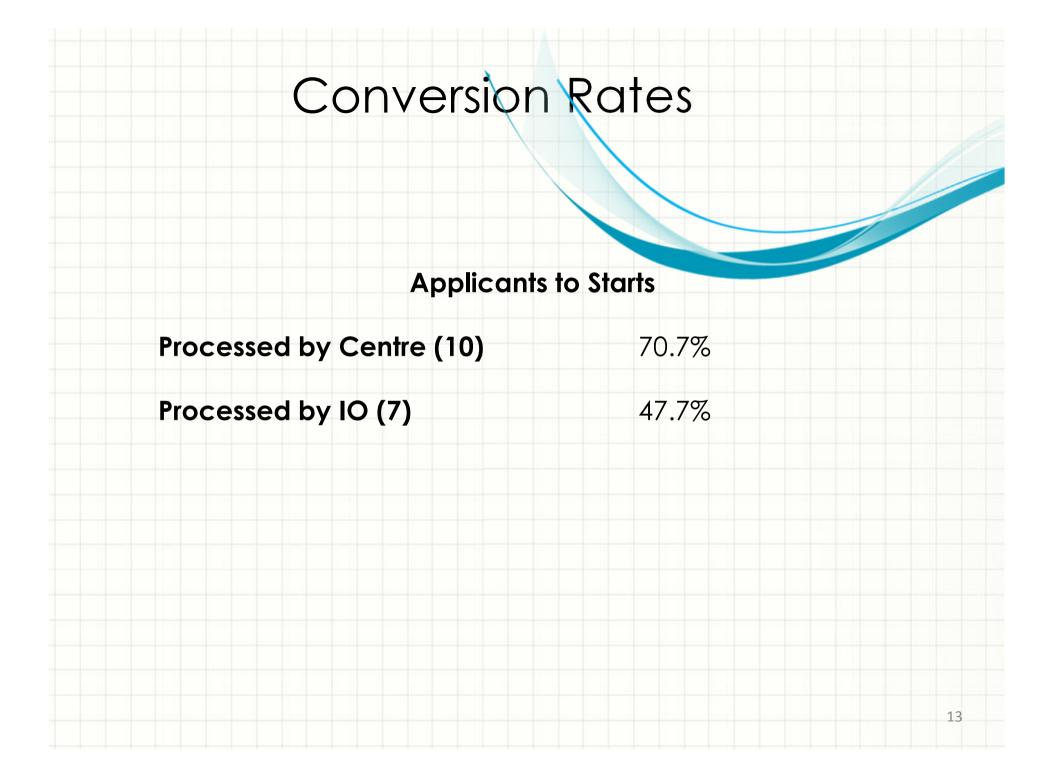
Study Tours, on the other hand, accounted for 17.65% of commencing students but 6.33% of student weeks.

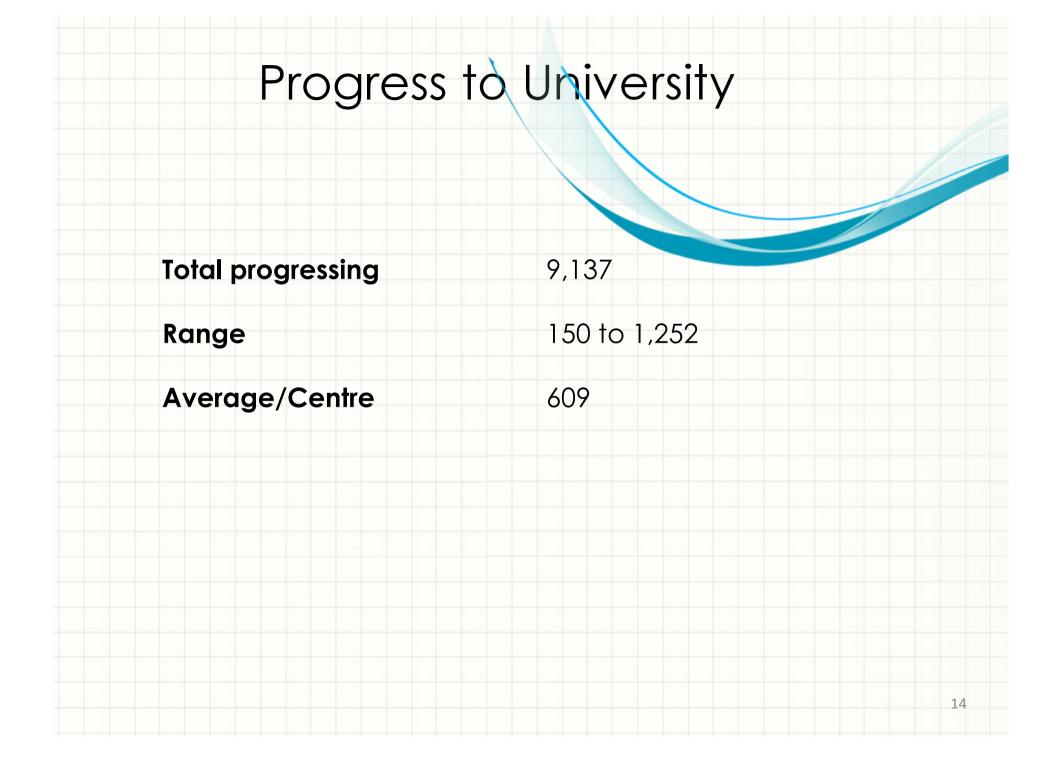


Source Countries

2013 #1	2014 #1	
China	China	
China	Japan	
Japan	Japan	
China	China	
	#1 China China Japan	#1#1ChinaChinaChinaJapanJapanJapan







Sundry Measures

Concurrent9 reported 3 with enrolment numbers 2 with revenueNESB3 reported	Research	minimal response rate
3 with enrolment numbers 2 with revenue NESB 3 reported	Scholarships	· · · · · · · · · · · · · · · · · · ·
	Concurrent	3 with enrolment numbers
	NESB	3 reported
Offshore 5 involved, 1 more during 2015	Offshore	5 involved, 1 more during 2015